# PwC's Global

5<sup>th</sup> edition

# Digital Procurement Survey

CPO Insights: Performance, CSR and Technology





On behalf of PwC partners and employees, we are delighted to present the results of the fifth edition of our Digital Procurement Survey. This year, the barometer of digital transformation took on an increasingly international dimension, covering around 1,000 companies in close to 60 countries across five continents.

Given the challenges posed by the succession of economic, geopolitical and environmental crises, procurement is more strategic than ever. It plays a key role in ensuring supply chain resilience and achieving innovation, and therefore in ensuring that business can run smoothly. The digitalisation of the procurement function is a real asset in this transition.

Today, procurement departments' roadmaps include CSR use cases that have become essential – such as  $CO_2$  emissions monitoring, supply chain traceability and data transparency – which demonstrates their commitment to delivering a more sustainable performance.

Against this backdrop, the survey shows that the quest to improve internal and external performance is accelerating the digitalisation of the procurement function in companies across all industries. To support this transformation, procurement departments must ensure that users are on board and develop new functionalities covering areas such as CSR, CLM and SRM."



Matthieu Lemasson PwC France & Maghreb Associé, Client and Market Consulting Leader



Frédéric Chapelle PwC Luxembourg Associé, Strategic Supply Management



**Stéphane Loubère** Strategy& France Associé, Digital Operations

# Contents

- 1. Executive summary
- 2. Procurement function priorities
- 3. Overview of digitalisation in the procurement function
- 4. Roadmaps and future major transformations
- 5. Key theme deepdive (CSR, CLM, SRM)
- 6. Sector deepdive (industry and services)
- 7. Regional deepdive

# 

The developments in Digital Procurement not only represent a unique opportunity for organizations to reduce their operational costs, but also strengthen strategic partnerships with suppliers, driving innovation and sustainability throughout the entire value chain."



**Carlos Roxo Jerónimo** Director Business Transformation PwC Portugal Overview Roadmaps Contacts

# PwC's Global Digital Procurement Survey

Executive summary

### Current state of digitalisation in procurement

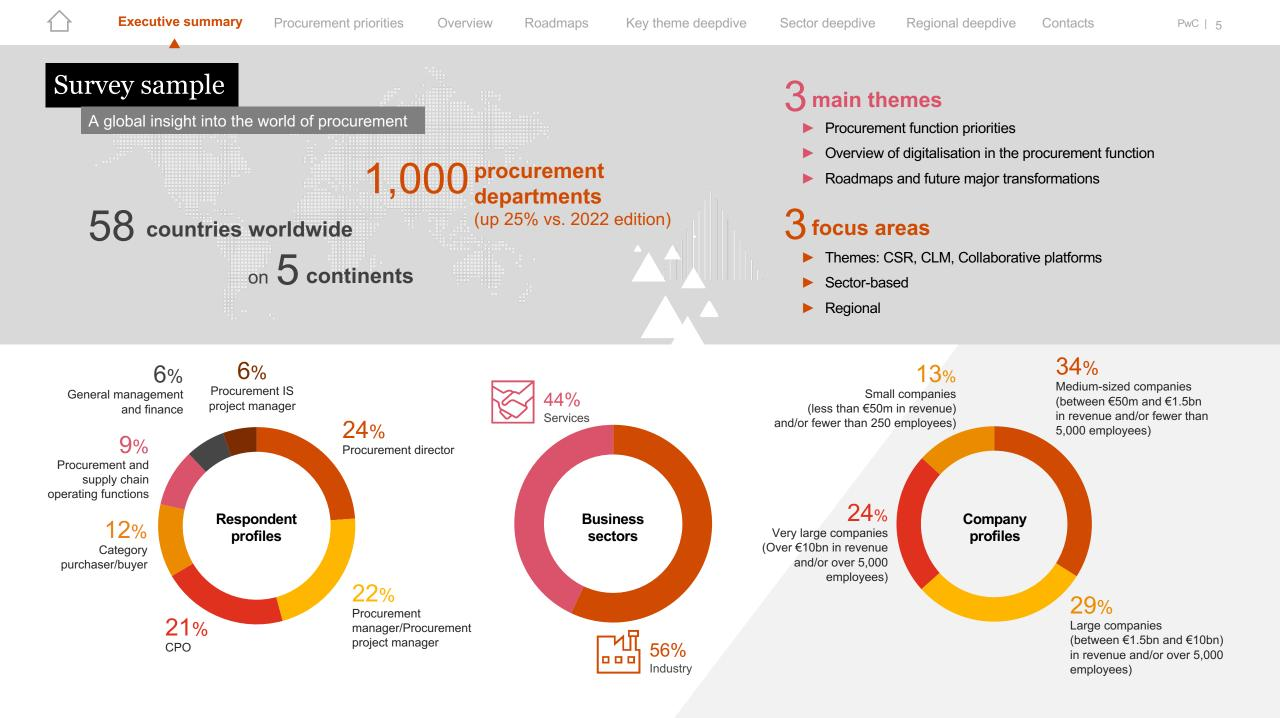
- Procurement departments continued to cite procurement performance, digital transformation and strategic sourcing as the top priorities. CSR issues tied in third place.
- In addition to the traditional objectives of process optimisation and cost reduction, digital transformation is now also driven by a need for transparency and compliance.
- The use of source-to-pay solutions is now the norm, with 94% of survey respondents reporting that they use such platforms.
- Among the key success factors for implementing a digital solution, companies look first at business criteria (definition of needs and processes) before considering more technical aspects.

#### Read the survey to find out more

Industry benchmarks, PwC best practices, regional deepdives...

### Future state of digital procurement

- Procurement departments set very ambitious digitalisation objectives for 2027, with an average target of 70% digitalisation. However, the target set out in the previous edition was not met, as investment was limited due to the different crises. But as resilience builds, it seems more likely that the new target will be met by 2027.
- Small and medium-sized companies are continuing to increase investment in the digital transformation of the procurement function (by a projected 6% between 2024 and 2027), while large and very large companies are stabilising their spending while maintaining substantial capacity to invest in digital transformation in this area.
- CPOs (Chief Procurement Officers) are focusing their roadmap on data management, S2C process digitalisation and risk management as well as on innovative CSR use cases and contract lifecycle management.
- In the area of CSR, managing environmental issues is the top priority for procurement departments for the next three years, in particular reducing scope 3 emissions.
- One in two companies plans to invest in upgrading or implementing a contract lifecycle management tool (CLM) in the next three years. The main benefits they expect to get from this investment are time savings, cost reductions and greater compliance.



Contacts

# Procurementfunctionpriorities

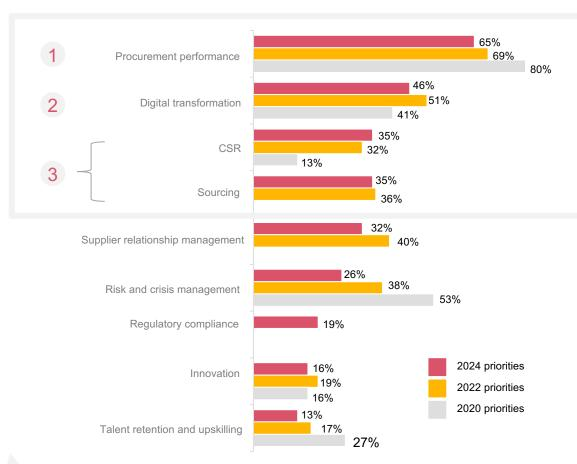


Procurement priorities

Overview Roadmaps

Contacts

# Cost control remains the top priority for procurement departments



#### Ranking of procurement departments' strategic priorities

### PwC's Global Digital Procurement Survey, 5<sup>th</sup> edition (1,000 respondents)/\* 2022 source data: PwC Digital Procurement survey, 4<sup>th</sup> edition (over 800 respondents).

Question: What are your procurement function's three strategic priorities for the coming year? (ranked from first to third)

# 65% of procurement departments name cost control as their top priority

In a post-COVID-19 environment marked by rising inflation and the Ukraine conflict, strategic priorities have become more focused on cost control.

#### Digital transformation is the second strategic priority

Digital transformation remains an important priority, despite efforts to keep a tight rein on cost, which could have resulted in less ambitious plans for investment in digital solutions. This shows that procurement departments are expecting tangible results from digital transformation, particularly in terms of reporting, regulatory monitoring and operational efficiency gains.

#### CSR and sourcing in third place

CSR has climbed up the rankings compared with 2022 to become a priority for CPOs. This shows that the procurement function is considered to have a key role to play with regard to growing business and regulatory challenges (CSRD, CS3D, etc.) that impact direct and indirect suppliers. Sourcing, a key driver for procurement performance and risk management (multi-sourcing, reshoring, etc.), continues to be named as a priority year after year.

# Procurement departments' priorities are expanding, with a new addition this year: regulatory compliance

The priority relating to regulatory compliance is now included in the ranking, and responds to new national, European and international challenges in areas such as e-invoicing, GDPR and reporting.

#### CPO view



# "

Digital transformation is a key driver of growth and development for organisations and businesses."

CPO of an international industrial group

# Overviewof digitalisation inthe procurement function

# Through digitalisation, procurement departments are primarily seeking to strengthen overall performance

	Efficiency gains, process transparency and procurement performance
$\overline{}$	are the three main drivers of digitalisation

- Efficiency gains are the main driver as they are easily quantifiable and contribute directly to ROI, but they sometimes come in below expectations.
- Transparency, traceability and fairness may be more difficult to integrate into an initial ROI, but they contribute to significant gualitative benefits.
- The reported benefits of procurement performance are lower than expected (third place as a driver but fourth place in terms of benefits).

#### Regulatory compliance moved up one place in the ranking compared with the previous edition

Digital transformation fuelled by increasing regulatory requirements (e-invoicing, Sapin II law, CSRD, etc.) is delivering the expected tangible benefits.

#### User experience is emerging as a new key driver of digitalisation

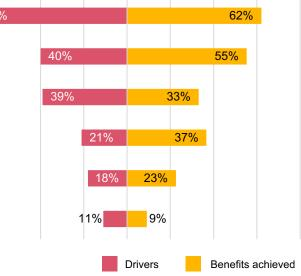
User take-up is currently one of the most limiting factors when it comes to the digitalisation of the procurement function, as the success of digitalisation efforts depends more on the quality of the user experience (ergonomics, change management, etc.) than on significant differences in performance between solutions.

#### PwC's Global Digital Procurement Survey, 5th edition (1,000 respondents)

Question: What benefits have you observed from implementing digital procurement solution(s) in your company? (select three answers)/What are the main reasons for pursuing digital transformation in the procurement function? (select two answers)

#### Main drivers and benefits of digital transformation for the procurement function





Contacts

#### Expert view



In addition to the drivers and benefits mentioned, the external reasons for digital transformation include the obsolescence of information system tools, business transformation, new challenges and the need to change ERP."

Director & Procurement Digital Transformation Expert at PwC



P2P

S2C

40%

Percentage of companies with P2P/S2C solutions

Market solution

In-house solution

No solution

Contacts

16%

80%

20%

60%

6% 3%

100%

8% 8%

## S2P solutions are now a must-have

#### Procurement departments are becoming increasingly digital, both in terms of the procure-to-pay (P2P) process and the source-to-contract (S2C) process.

- 96% of companies now have a P2P solution. This increase was largely driven by market solutions (up 20 points).
- The same trend can be observed for S2C solutions, with 92% of procurement departments now using them.

#### 5% of companies reported that they don't use any solutions. This percentage has been halved in two years, for all types of company.

• 71% of these companies are small or medium-sized enterprises. They have chosen to use recognised solutions (see the increase in the percentage of companies using market P2P and S2C solutions).

#### Companies cannot successfully digitalise their purchasing function without adopting S2P solutions.

• To get the most out of these solutions, companies need to strengthen the implementation, user adoption and interface automation phases. This will enable them to maximise project success and derive maximum added value from their digital transformation.

PwC's Global Digital Procurement Survey, 5th edition (1,000 respondents) Questions: What digital solution(s) does your company currently use for the source-to-contract process? Procure-to-pay process?

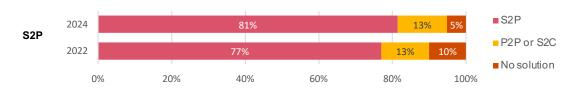
#### 0% 20% Percentage of companies with S2P solutions

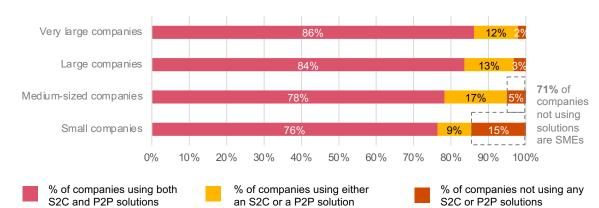
2024

2022

2024

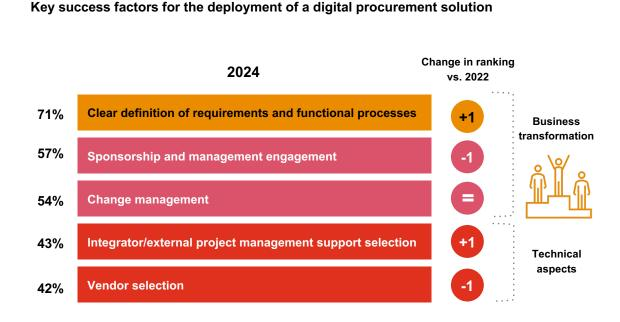
2022





#### Percentage of companies with S2C/P2P solutions by company profile

# Among the key success factors for implementing a digital solution, companies are focusing more on business criteria than on the more technical aspects



**PwC's Global Digital Procurement Survey,** 5<sup>th</sup> edition (1,000 respondents) Question: In your opinion, what are the key success factors when it comes to implementing digital solutions? (select three answers)

#### **Processes and practices**

- A clear definition of needs and processes is essential for harmonising and streamlining operating methods, and a key input for ensuring that the solution meets those needs.
- This factor has moved up one place since the previous edition, demonstrating the growing maturity of project teams.

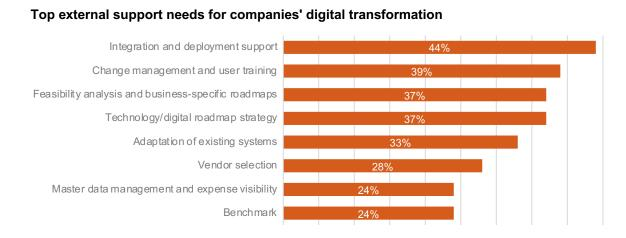
#### Organisational and human aspects

- · The positive impact of change management is still seen as important.
- Management sponsorship slid one place in the rankings versus the previous edition. This can be interpreted in two different ways positively, as a practice that is now seen as a given by procurement and IS organisations or, conversely, as a factor that is not given sufficient importance, which increases the risk of project failure.

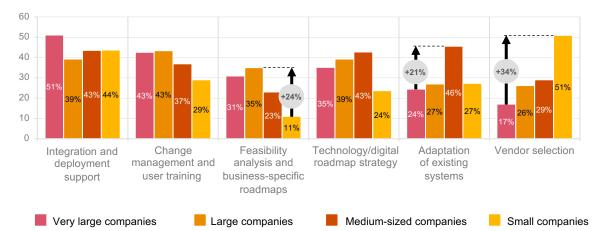
#### Vendor and integrator selection

- Technical aspects, such as selection of the integrator or vendor, continue to be viewed as secondary success factors, as in the previous edition.
- This shows that such aspects have less of an impact than business transformation, in a context where the functional coverage of solutions and integrator skills are becoming more standardised.

## Companies are opting for external support throughout the lifecycle of their digital project



#### Breakdown of external support requirements for digital transformation by company size



# Companies' main external support needs concern all phases of the digitalisation project

• Activities requiring technical and business expertise are most likely to be outsourced, as maintaining these skills in-house is not an option due to low project volumes.

# Significant differences depending on company size in the upstream phases of a digitalisation project

- Large and very large companies require less external support when it comes to adapting existing systems, as they can choose to adopt standard solutions and also because the choice of solution is less critical.
- Medium-sized companies have a strong need for support in **adapting their existing systems**. These companies still seem to be in an "adapt" rather than "adopt" frame of mind, which is the current principle in SaaS and cloud-based solutions.
- Small companies have a greater need for external support when it comes to **choosing which digital solution** to implement as they lack expertise and are more focused on a one-off solution than on how it can be used and developed.

#### PwC's Global Digital Procurement Survey, 5<sup>th</sup> edition (1,000 respondents)

Question: For what needs do you use external support as part of the digital transformation of the procurement function? (select three answers)

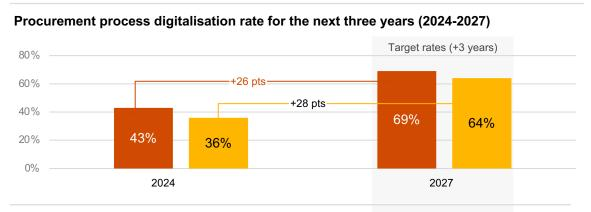
# Roadmaps and future

# major transformations

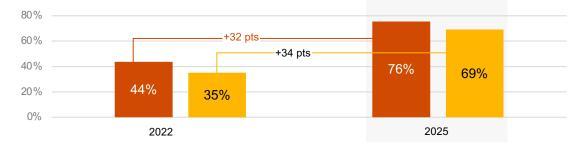
Overview Roadmaps

Contacts

While the rate of digitalisation of procurement departments has stabilised following the pandemic, ambitions for the coming years show little sign of slowing



#### Recap of procurement process digitalisation rate for 2022-2025



#### **Transactional processes:**

Supplier data management, tender management, catalogue management, P2P, operational management of supplier relations. development and co-innovation, reshoring, risk anticipation.

#### Strategic processes: Strategic sourcing, contract analysis, predictive processes, supplier

PwC's Global Digital Procurement Survey, 4th edition (over 800 respondents) + 5th edition (1,000 respondents).

Questions: For each type of process (transactional, strategic):

What is the current level of digitalisation of procurement processes? What level of digitalisation are you targeting by 2027?

#### Digitalisation rate of around 70% by 2027

• Procurement departments continue to set themselves an ambitious three-year digitalisation objective, albeit slightly lower than in our previous survey.

#### Stagnation in the actual digitalisation rate between 2022 and 2024

- The actual rate reported in 2024 is unchanged from the 2022 rate.
- There are a number of possible explanations for this, including successive crises that have slowed investment, rapidly changing needs requiring greater digitalisation, and the time lag between the investment decision and its effects on digitalisation.

#### Optimistic outlook for digitalisation between now and 2027

- If by 2027 the crises impacting investment ease, the actual digitalisation rate is likely to increase significantly.
- Other drivers, such as a change of ERP or regulatory constraints, can accelerate digitalisation.

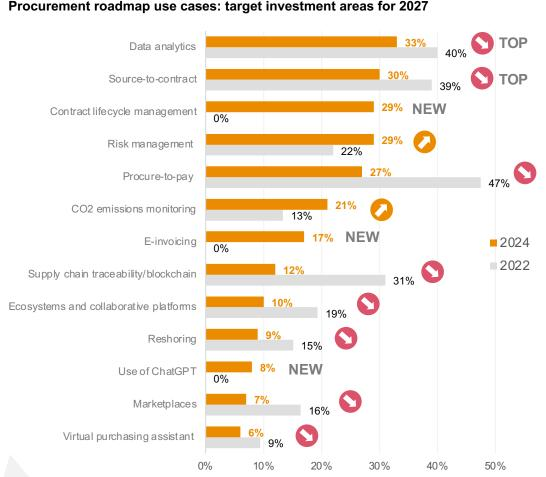
#### Expert view



- **C** To achieve a higher level of digitalisation, companies need to focus on the following areas:
  - the number of deployments and the completion of digitalisation projects;
  - the level of automation, by improving solutions and processes;
  - user adoption, by optimising solutions and making them more user friendly."

Director & Procurement Digital Transformation Expert at PwC

# Densification of companies' digital roadmaps for the next three years



Procurement roadmap use cases: target investment areas for 2027

Question: What are your digital priorities over the next three years? (select three answers)

- Data analytics and S2C in first and second place TOP
  - Data analytics and S2C are the key use cases for ensuring procurement performance, in terms of both process and content.

Contacts

#### Several use cases in steep decline, in particular P2P and supply chain traceability

- Most companies already have P2P tools and therefore have a lower need in this area than before.
- Lower priority is given to use cases less directly linked to performance and regulatory compliance (traceability, ecosystems, marketplaces, etc).

#### Risk management and CO<sub>2</sub> emissions monitoring move up the ranking

- Companies are seeking to strengthen their management and prevention capabilities across the whole spectrum of procurement risks.
- The obligation to monitor scope 3 emissions is being extended to an increasing number of companies through France's greenhouse gas emissions assessment (BEGES).



#### New use cases are being added to procurement function roadmaps

- Use cases linked to contract creation and management are becoming a priority, with the aim of enhancing both maturity and performance.
- Companies are having to comply with new e-invoicing regulations (2024 tax reform).
- · Interest in the use of GenAI is on the rise, with companies looking at how it can be used on a day-to-day basis.

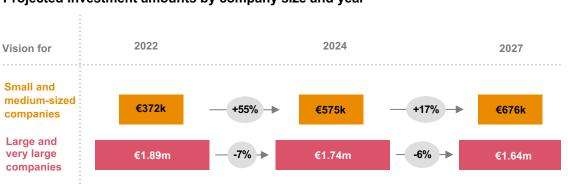


PwC's Global Digital Procurement Survey, 5th edition (1,000 respondents)

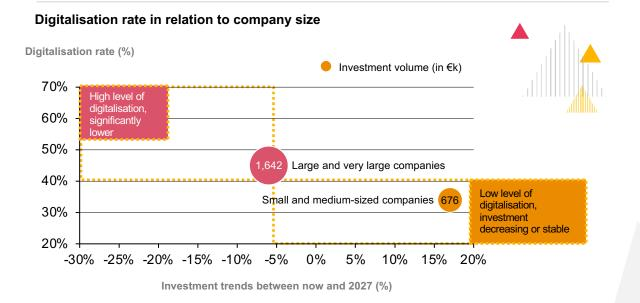
Overview Roadmaps

Contacts

### Investment remains stable overall



#### Projected investment amounts by company size and year



# The average level of investment relative to company size has remained in the same order of magnitude since our 2020 survey

• Companies are choosing to maintain a constant level of investment in order to deploy new tools and improve existing solutions.

#### Specific trends depending on company size

- Investment remains at a high level, driven by continued growth in investment by small and medium-sized companies
- Very large and large companies reduced their investment slightly, while maintaining significant capacity for digital transformation.

# Companies tend to fall into two profiles: those who are increasing their investment, and those that are stabilising their investment

- Companies increasing their investment tend to be smaller companies with a lower level of digitalisation. Due to their smaller size, these companies can convert their investments into business value more quickly, but have to invest more per user to cover their digitalisation needs.
- **Companies stabilising their investment** tend to be large companies with a higher level of digitalisation. It takes them much longer to convert their investments into business value, but they benefit from economies of scale in terms of the level of investment per user.

Questions: PwC's Global Digital Procurement Survey 3<sup>rd</sup> edition (over 400 respondents), 4<sup>th</sup> edition (over 800 respondents) What will the annual level of investment dedicated to digital transformation be in two years' time? 5<sup>th</sup> edition (1,000 respondents) What will the annual level of investment dedicated to your digital procurement transformation be in three years' time?

Contacts

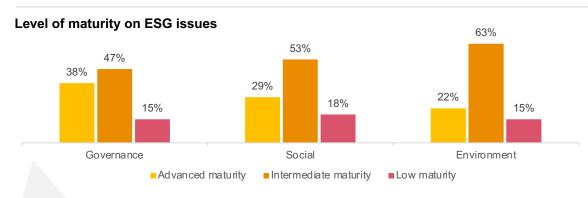
# Key theme

# deepdive

- 🔺 - 🔺 - 🔺 - 🔺 - 🔺

Overview

# ESG issues: priority needs to be given to increasing the maturity of environmental risk monitoring



#### PwC's Global Digital Procurement Survey, 5<sup>th</sup> edition (1,000 respondents)

Question: How mature is your company when it comes to monitoring environmental, social and governance risks?

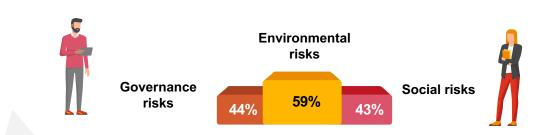
#### Intermediate level of maturity for the three ESG issues, slightly higher level of maturity for governance issues

- For several years, the management of corporate governance issues has been governed by national regulations (e.g., the Sapin II law in France), which explains why the level of maturity is higher in this area.
- For social and environmental issues, the wider variety of topics to be addressed means that achieving a high level of maturity is more difficult and complex.

#### Varying level of maturity depending on company size, due to different regulatory pressures

- Very large companies have a higher level of maturity as they have to comply with regulatory requirements and have the resources to do so.
- The majority of medium-sized and large companies have an intermediate level of maturity.
- Small companies have to deal with ESG issues, but do not have the resources to achieve a high level of maturity, and are still subject to non-binding regulations.

ESG priorities for the next three years



#### PwC's Global Digital Procurement Survey, 5th edition (1,000 respondents)

Question: How do you plan to prioritise CSR issues over the next three years?

# 59%

of procurement departments rank environmental risk management as their top priority for the next three years, mainly in the areas of:

- GHG emissions
- Biodiversity
- Water consumption
- · Water, air and soil pollution
- Use of natural resources

- Financial
- Supply costs
- Compliance costs
- Environmental taxes
- Divestment

#### Regulatory

- · Fines and penalties
- Compliance and risk prevention systems
- · Third-party risk management

Social

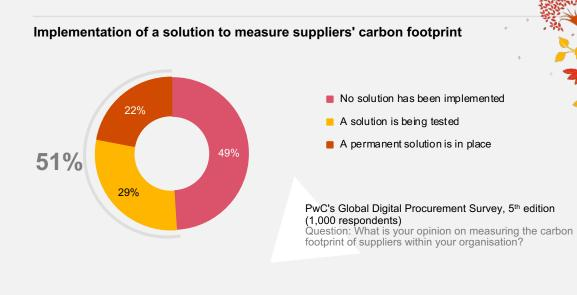
Managing these risks enables procurement departments

to limit exposure to the following impacts:

- Reputational risk
- Attracting and retaining talent
- Political and socio-economic stability

# Since the last edition, the use of carbon footprint monitoring solutions has doubled

Overview





1 in 2 companies

are testing or already use a CO<sub>2</sub> emissions monitoring tool

- Other companies do not see the value in monitoring suppliers' carbon footprints, or have not found a solution that meets their needs. Nevertheless, companies need to get ready for the transition to carbon neutrality.
- In 2022, only 27% of respondents were using or testing a CO<sub>2</sub> emissions monitoring tool.

#### Sector-based view

#### Top 5 sectors using or testing a CO<sub>2</sub> emissions monitoring solution

#### PwC assets

#### To address this issue, PwC has developed a series of digital assets and products:





Aeronautics, defence & security 69% Technology, software and telecoms

Contacts

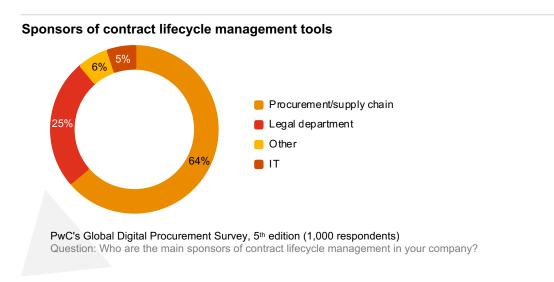




Contacts

# Contract lifecycle management tools are on the rise, with increasingly powerful features

Two main sponsors: Procurement/supply chain functions (63%) and legal function (25%). These percentages are representative of the respective weighting of the two functions in the contract management and creation process



#### Proportion of companies planning to invest in CLM in the next three years

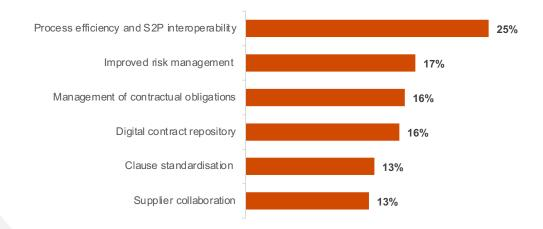
1 in 2 companies plan to invest in improving or deploying a CLM tool in the next 3 years



#### PwC's Global Digital Procurement Survey, 5<sup>th</sup> edition (1,000 respondents)

Question: Will CLM tools be a priority for your company in terms of new and/or additional investment over the next three years?

#### Ranking of the benefits of using a CLM tool



#### **PwC's Global Digital Procurement Survey**, 5<sup>th</sup> edition (1,000 respondents) Question: Where does the use of a CLM tool have the biggest impact in your organisation? Rank from 1 to 6

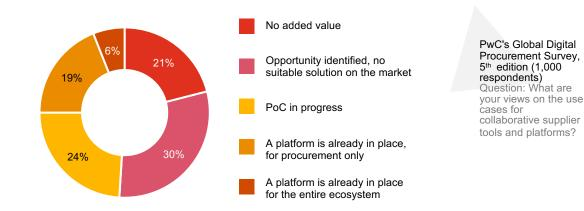
#### The three main benefits of using a CLM tool:

- 1. Save time: by improving processes and digitalising contracts/templates, drafting and negotiating contracts, and conducting research and analysis, is much quicker.
- 2. Reduce costs: thanks to carefully prepared CLM tool templates, high quality contracts and the ability to manage contract terms more easily all, the risk of contract claims and, therefore, potential additional costs, is lower.
- **3. Improve compliance:** a CLM tool can be used to manage contractual obligations and standardise contract clauses.

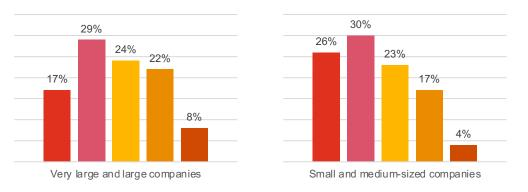
Contacts

# Use of collaborative supplier solutions and platforms growing rapidly

#### Use cases for collaborative supplier platforms



#### Proportion of the use of collaborative platforms by company size



#### SRM solutions key to streamlining relations with tier 1 suppliers

- Very large and large companies often have very extensive supplier panels (over 5,000 suppliers). In such cases, SRM tools increase efficiency when it comes to managing supplier relations (transferring certain tasks to suppliers), maintaining visibility of supplier performance and managing risks (supplier dashboards).
- For these tools to be effective, securing supplier buy-in is key, both in terms of organisation and internal processes.

#### New use cases for improving visibility and collaboration in the supply chain

- Collaborative platforms are designed to streamline transactional processes (sourcing, P2P process digitalisation, etc.) and to help companies meet regulatory requirements (e-invoicing, e-reporting).
- The need to ensure supply chain continuity (in response to supply chain disruption) and rapidly evolving regulations in the area of ESG (duty of care, CSRD, etc.) mean that companies need to improve visibility beyond their tier 1 suppliers and streamline data sharing between stakeholders.

#### Expert view



**C** The use cases for enhancing visibility, collaboration and traceability in the value chain increasingly go beyond the customer-supplier relationship, prompting companies to organise themselves into ecosystems to better distribute increasingly complex investments."

Director & Procurement Digital Transformation Expert at PwC



Executive summary Procurement priorities

Overview Roadmaps Key theme deepdive



Manufacturing Industry

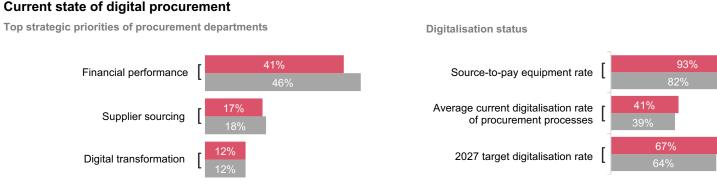
The manufacturing sector prioritises enhancing its financial performance and has ambitious plans for investing in data analytics by 2027.

Financial performance and supplier sourcing are central to manufacturing companies as they are critical to profitability, competitiveness and the ability to meet customer demands. These aspects are closely linked to and influence the overall performance and long-term survival of manufacturing companies.

Furthermore, digital technologies enable manufacturing companies to optimise their operational processes. The digitization of procurement in the manufacturing industry revolutionizes how companies source materials and resources. Automation, IoT (Internet of Things), artificial intelligence and Big Data analytics help to optimise the use of resources. The desire to digitise procurement is reflected in significant investments, especially among small and medium-sized companies, which intend to invest 80% more than their peers in the industry sector.

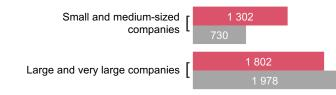
Companies recognise that the future of the manufacturing industry depends heavily on the ability to take advantage of digital transformation.

Manufacturing



#### Future state of digital procurement

Investments in the digital transformation of procurement by 2027 (yearly – €k)

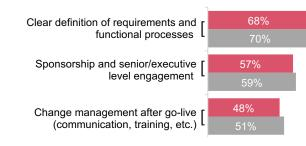


Use case digital roadmap by 2027

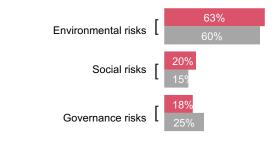


Contacts

Key success factors for digital transformation



Prioritisation of ESG monitoring (as a %)



Industrial sector

Executive summary Procurement priorities

rement priorities Overview

w Roadmaps

Key theme deepdive Se

**Digitalisation status** 



In the energy & utilities sector, enhancing efficiency and reducing costs through digital transformation directly impacts the bottom line as margins can be smaller due to high operational costs.

Although price volatility greatly affects the energy & utilities industry, the strategic priority regarding financial performance in procurement is low in comparison to other industries. Furthermore, financial performance remains the most important strategic priority in the industry, significantly ahead of digital transformation, particularly for small and medium-sized companies. Other strategic priorities are supplier sourcing and digital transformation, which are both slightly below the average.

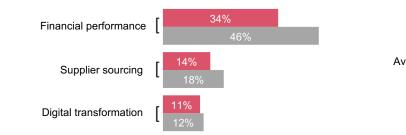
For the coming three years, the energy & utilities sector has identified procure-to-pay (P2P), as the key area of focus for digital transformation initiatives within their procurement departments. While the significance of P2P in the energy and utilities sector is evident, the implementation of this process faces potential delays. Resistance to change, legacy systems, and a lack of awareness about the benefits of P2P can hinder adoption. It is imperative to overcome these obstacles to fully realize the potential advantages of streamlined procurement processes, improved financial management, and increased operational efficiency. In this evolving landscape, procurement's role extends beyond traditional sourcing to support the integration of renewable technologies and contribute to the overall success of the energy transition.


Industrial sector

Energy & Utilities

#### Current state of digital procurement





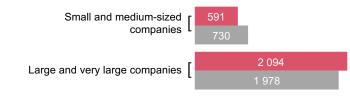


Contacts

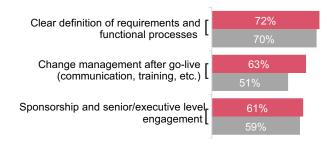
# 2027 target digitalisation rate

#### Future state of digital procurement

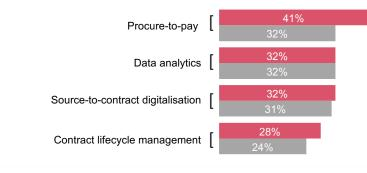
Investments in the digital transformation of procurement by 2027 (yearly  $-\,{\in}\,k)$ 

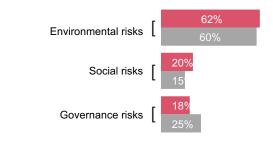


Key success factors for digital transformation



Use case digital roadmap by 2027





Overview Roadmaps

Key theme deepdive



Healthcare & Pharmaceuticals Industry

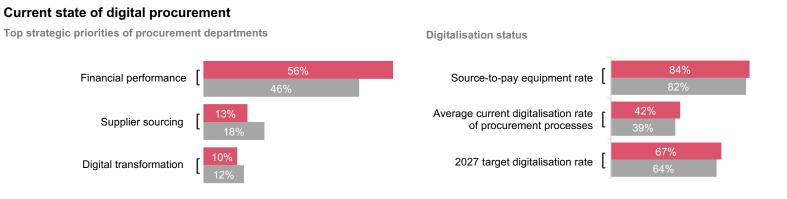
The healthcare & pharmaceuticals industry gives significant, above-average priority regarding financial performance and monitoring of governance risks.

The healthcare and pharmaceuticals industry strategically prioritizes above average the financial performance of their procurement departments due to the critical role these departments play in managing costs, ensuring the availability of essential supplies, and supporting innovation. Given the complex and regulated nature of the industry, effective procurement directly impacts the ability to invest in research, maintain regulatory compliance, and navigate unforeseen challenges. A robust financial position in procurement enables these sectors to optimize resources, enhance operational efficiency, and sustain investments in crucial areas, ultimately contributing to the industry's ability to deliver quality healthcare solutions.

Monitoring governance risks is important in the healthcare & pharmaceuticals industry due to strict regulatory requirements and the need for high ethical standards. This oversight helps companies prevent legal sanctions, build trust with patients and consumers, and maintain the integrity of their research and products. It also helps to avoid financial and reputational damage and ensures sustainable business operations. The healthcare & pharmaceuticals industry is clearly above average in this area.

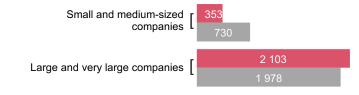


Healthcare & Pharmaceuticals

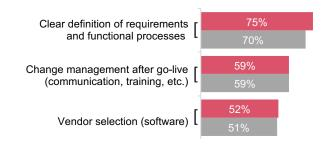


#### Future state of digital procurement

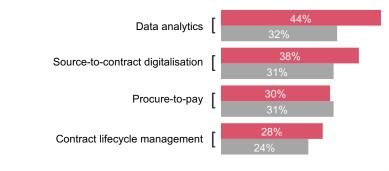
Investments in the digital transformation of procurement by 2027 (yearly  $-\,{\ensuremath{\varepsilon}} k)$ 



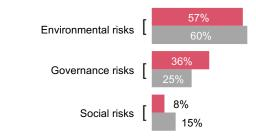
Key success factors for digital transformation



Use case digital roadmap by 2027



Contacts



Agri-Food Industry

Executive summary

Procurement priorities

The agri-food industry will give priority to pursuing source-to-contract digitalisation as a use case on the digital roadmap for 2027.

The agri-food industry is strategically committed to improving financial performance, refining supplier sourcing, and embracing digital transformation, mirroring trends in the broader industry sector.

Significant capital is being directed towards advancing source-to-contract digitalisation, reflecting a commitment to optimise the entire procurement process. This investment aims to streamline and enhance efficiency from sourcing suppliers to finalising contractual agreements.

Procure-to-pay processes represent an additional focus of the investment, indicating a coordinated effort to digitise and streamline the purchasing lifecycle. This strategic move not only improves transactional efficiency but also contributes to cost savings and operational effectiveness.

Furthermore, the agri-food sector is progressively acknowledging the importance of environmental risks, particularly due to its direct vulnerability to climate change and biodiversity decline. The increasing awareness underscores the necessity for sustainable approaches and adaptability in confronting evolving environmental complexities. As a field directly affected by climate-related changes and biodiversity issues, the heightened consciousness is propelling efforts toward environmentally conscientious agricultural and food production practices.

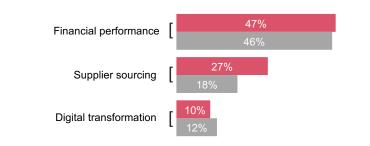
Industrial sector Agri-Food

#### Current state of digital procurement

Roadmaps

Overview

Top strategic priorities of procurement departments

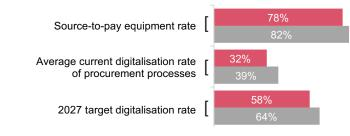


Key theme deepdive

#### Digitalisation status

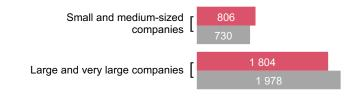
Regional deepdive

Sector deepdive

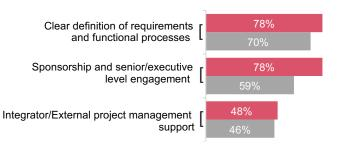


#### Future state of digital procurement

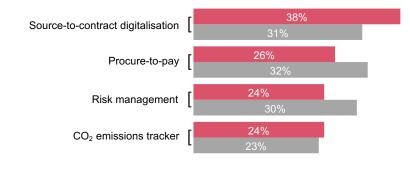
Investments in the digital transformation of procurement by 2027 (yearly  $-\,{\ensuremath{\varepsilon}} k)$ 



Key success factors for digital transformation

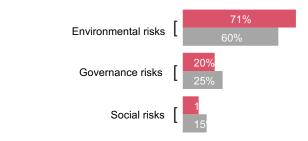


Use case digital roadmap by 2027



Contacts

#### Prioritisation of ESG monitoring (as a %)



PwC | 26

Overview

Roadmaps

Key theme deepdive



Consumer Goods

In a globalised and fast-paced economy, the digitalisation of procurement is key for companies to remain competitive and adapt to constantly changing market conditions.

When it comes to the consumer goods sector, the largest companies are the ones setting the pace for significant digital progress in procurement, aiming to complete this by 2027. The fierce competition and direct interaction with consumers make this industry unique. That's why having strong data analytics capabilities is so crucial here.

Data analytics is especially key in the consumer goods field, surpassing the typical improvements seen in other industries' purchase-to-pay processes. The utilization of data analytics enables seamless data continuity across Sales and Operations Planning (S&OP), forecasts, and supplier capabilities. It empowers procurement by facilitating scenario-making for supplier volumes and enhancing strategic decision-making. The insights derived from data analytics contribute to improved supplier relationships, streamlined processes, and greater overall efficiency in procurement operations within the consumer goods industry.

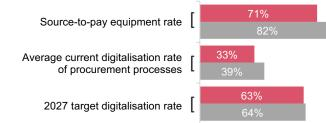
Industrial sector **Consumer Goods** 







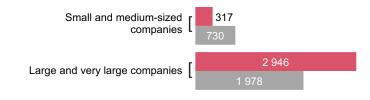
#### **Digitalisation status**



Contacts

#### Future state of digital procurement

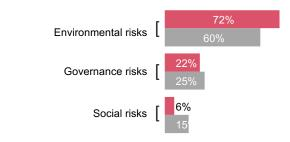
Investments in the digital transformation of procurement by 2027 (yearly – €k)



Use case digital roadmap by 2027



Key success factors for digital transformation 67% Clear definition of requirements and functional processes Sponsorship and senior/executive 64% level engagement Change management after go-live (communication, training, etc.)



Executive summary Procurement priorities

priorities Overview

Roadmaps Key

Key theme deepdive Sec

**Digitalisation status** 



Aeronautics, Defence & Security Industry

Elevating financial performance is a top strategic priority for the industry emphasizing the critical role of streamlined contract processes in cost optimization and fiscal responsibility.

The aeronautics, defence & security sector is strategically sharpening its focus on critical areas such as contract lifecycle management, e-invoicing, and source-to-contract digitalisation. However, these strategic investments are intentionally maintained below the industry average.

Contract lifecycle management takes precedence as a pivotal aspect of ensuring seamless and effective management of contractual processes given the extensive supplier bases and small to medium-scale series with substantial impact, especially in ramp-up scenarios.

The focus on e-invoicing arises due to the fact that companies are having to comply with new e-invoicing regulations (2024 tax reform). Further it has emerged as a significant component, reflecting the industry's commitment to digitising financial transactions. This not only to streamline financial processes but also aligns with broader trends in modernising financial management practices.

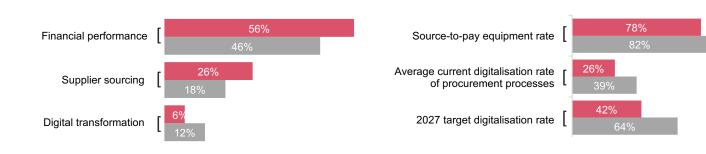
Investment forecasts for the digital transformation of procurement are notably low and under average in the Aeronautics, Defence & Security Industry, possibly indicating a cautious approach influenced by unique industry complexities, stringent regulations, and a focus on proven methodologies over emerging digital solutions.

Industrial sector

Aeronautics, Defence & Security







#### Future state of digital procurement

Key success factors for digital transformation

functional processes

level engagement l

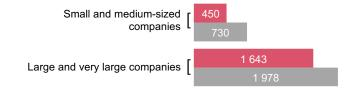
Clear definition of requirements and

Sponsorship and senior/executive

Change management after go-live

(communication, training, etc.)

Investments in the digital transformation of procurement by 2027 (yearly  $-\,{\in}\,k)$ 

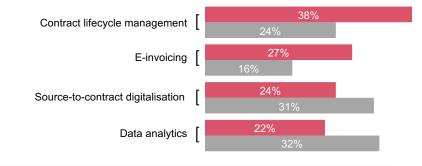


59%

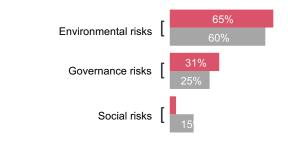
59%

30%

Use case digital roadmap by 2027



Contacts



Roadmaps Ke

Key theme deepdive



Building & Infrastructure Industry

Despite a current lag in digital procurement investment in the building & infrastructure industry companies prioritize advancing source-to-contract digitalisation as the primary focus on their digital roadmap until 2027.

The building & infrastructure industry, compared to other industries, has not yet focused on the digitalisation of procurement. Even though it is ranked as the second strategic priority, the current level of digitalisation is still low.

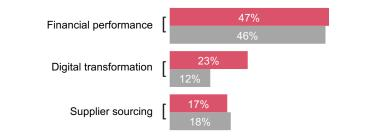
Companies in the Building & Infrastructure Industry currently exhibit a lower investment in digital procurement, marked by an under-average level of digitalization, including low rates of source-to-pay equipment rate and currently limited digitalization of procurement processes. The industry plans to invest less in the digital transformation of procurement due to factors such as high cost pressure within the industry and low profit margins, which may limit available resources for technological advancements in procurement processes.

However, they prioritize source-to-contract digitalisation as the top use case on their digital roadmap for the next three years. This suggests a strategic shift toward enhancing the efficiency of contract-related processes, indicating an intention to catch up on digital transformation initiatives in procurement within the coming years.

Industrial sector Infrastructure








68%

58%

55%

**Digitalisation status** 



Contacts

58%

#### Future state of digital procurement

Key success factors for digital transformation

functional processes

level engagement

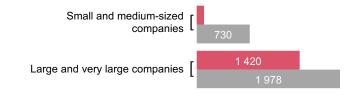
Clear definition of requirements and

Sponsorship and senior/executive

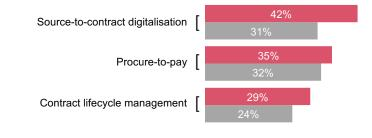
Change management after go-live

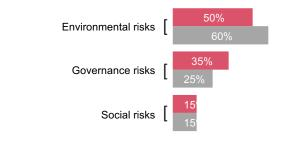
(communication, training, etc.)

Investments in the digital transformation of procurement by 2027 (yearly  $-\,{\ensuremath{\varepsilon}} k)$ 



Use case digital roadmap by 2027





Executive summary Procurement priorities

Overview

Roadmaps

Key theme deepdive



Automotive Industry

Environmental risk monitoring and CO<sub>2</sub> emissions tracking are the top priorities in the automotive industry and are far above the average.

Among all the industries considered, only the automotive sector recognises CO<sub>2</sub> emissions tracking as a key application in its digital strategy by the year 2027. Additionally, for this sector, tracking carbon emissions takes precedence as the primary digital initiative over source-to-contract (S2C) and procure-topay (P2P) processes.

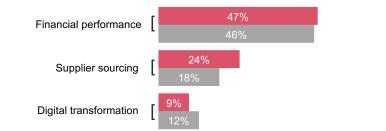
The automotive industry is subject to strict global and national emissions regulations. Therefore, many car manufacturers have committed to reducing their CO<sub>2</sub> footprints in order to achieve sustainability goals and respond to climate change.

This use case is interdependent with that of risk management, which the automotive industry has also ranked and prioritised as the sole industry on their digital roadmap through to 2027. In the automotive industry, regulatory risks have a direct association with financial, reputational, and strategic risks.

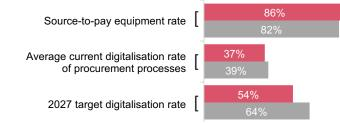
Automotive

Current state of digital procurement

Top strategic priorities of procurement departments



#### **Digitalisation status**

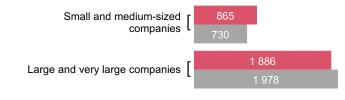


Contacts

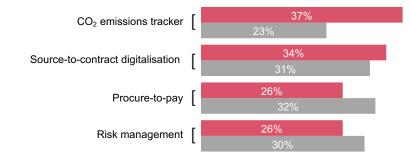
#### Future state of digital procurement

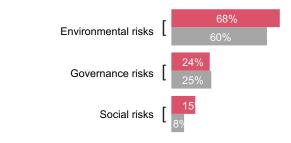
Key success factors for digital transformation

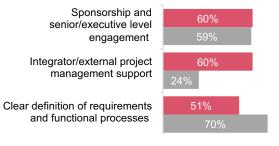
Investments in the digital transformation of procurement by 2027 (yearly – €k)



Use case digital roadmap by 2027









Roadmaps

Key theme deepdive

**Digitalisation status** 



Chemicals & Metals Industry

In the chemicals & metals industry, the source-to-pay equipment rate is at an impressive 96%, surpassing the industry average.

Within the chemicals & metals sector, survey's findings reveal that the source-to-pay equipment rate stands impressively above the industry average at 96%. Despite this very high equipment rate, the digitalization rate is quite low and the the investment forecast in digital transformation of procurementis under average.

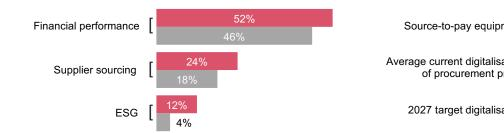
Strategic investments are notably directed towards enhancing procure-to-pay processes, implementing source-to-contract digitalisation initiatives, and deploying  $CO_2$  emissions tracker tools.

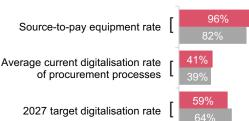
Survey participants emphasise critical success factors essential for a successful digital transformation journey, aligning with the results in the industry sector. A clear definition of requirements and functional processes emerges as a foundational element, paving the way for seamless and effective digital integration. Equally crucial is active sponsorship and engagement at the senior/executive level, underscoring the importance of leadership commitment in propelling transformative initiatives forward.



#### Current state of digital procurement

Top strategic priorities of procurement departments





Contacts

#### Future state of digital procurement

Key success factors for digital transformation

Clear definition of requirements

Change management after go-live

(communication, training, etc.)

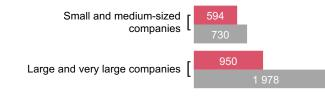
and functional processes

Sponsorship and

engagement

senior/executive level

Investments in the digital transformation of procurement by 2027 (yearly  $- \in k$ )

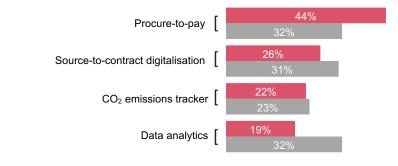


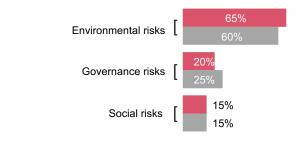
63%

52%

52%

Use case digital roadmap by 2027





Overview Roadmaps

Key theme deepdive

**Digitalisation status** 

Contacts

81%

70%

41%



Banking, Insurance, Financial Services

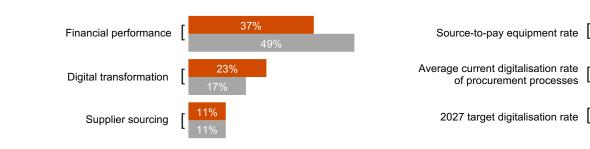
The banking, insurance, and financial services (FS) industry places significant emphasis on digital transformation and is planning substantial investment in data analytics and source-to-pay digitalisation by 2027.

With increasing pressure on costs in banking, insurance and financial services, procurement departments are not spared, as improved financial performance appears as their most strategic priority but with significantly lower weight than the other services. It implies that other factorscurrently outweigh the emphasis on financial metrics in shaping the procurement strategy.

Reducing costs will require investment in digital transformation, which will primarily target data analytics solutions and source-to-contract digitisation.

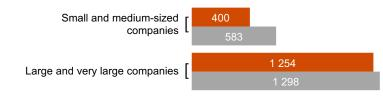
#### Current state of digital procurement

Top strategic priorities of procurement departments

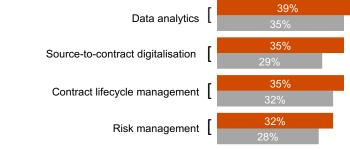


#### Future state of digital procurement

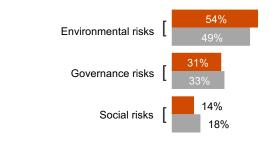
Investments in the digital transformation of procurement by 2027 (yearly  $-\,{\ensuremath{\varepsilon}} k)$ 



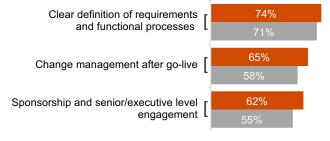
Use case digital roadmap by 2027



Prioritisation of ESG monitoring (as a %)



### Key success factors for digital transformation





Key theme deepdive



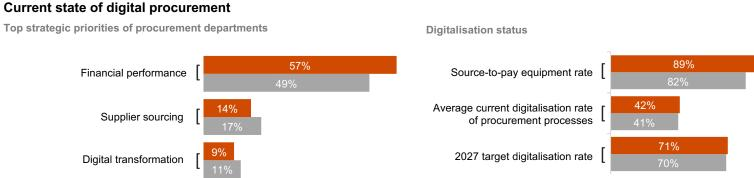
Technology, Software, Telecoms Services

In technology, software, and telecommunications, measuring financial performance is considered the highest strategic priority, surpassing the average.

For the technology, software and telecoms service sector, financial performance, supplier sourcing and digital transformation remain the top strategic priorities. Companies operating within this service sector are striving to enhance profitability, efficiency, and overall economic health.

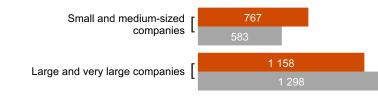
The source-to-pay equipment adoption rate in this sector surpasses industry standards. This heightened adoption reflects a dedication to modernising procurement processes and optimising the source-to-pay lifecycle.

Notably, small and medium-sized companies are investing significantly beyond the industry standard in digital transformation. This trend highlights the recognition, particularly among smaller companies, of the critical role digital transformation plays in staying competitive and relevant.

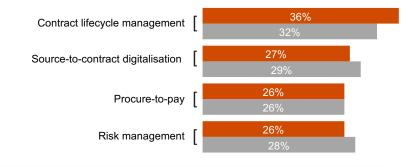


#### Future state of digital procurement

Investments in the digital transformation of procurement by 2027 (yearly –  $\in k$ )

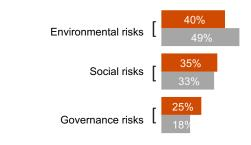


Use case digital roadmap by 2027

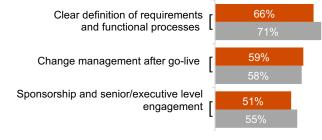


Contacts

Prioritisation of ESG monitoring (as a %)



Key success factors for digital transformation



Services

Executive summary Procurement priorities

Overview Roadmaps Key theme deepdive



Public Sector Services

Digital transformation, including contract lifecycle management, are the top priorities on the digital procurement roadmap.

In the public sector, procurement departments are strategically prioritising key areas to drive efficiency and effectiveness.

The main focus areas for these departments are digital transformation, financial performance improvement, and optimising supplier sourcing. What stands out here is that, among all the surveyed industries and services, only the public sector places digital transformation ahead of financial performance in terms of their top strategic priorities to improve internal efficiency of procurement processes and improve quality of services to citizens. The public sector exhibits a notably low strategic priority for financial performance compared to other services, potentially reflecting a focus on diverse and broader public service objectives over stringent financial outcomes, and a greater emphasis on societal impact rather than financial metrics.

Notably, large and very large companies within the public sector are demonstrating a commitment by investing more significantly in these priorities compared to other service sectors.

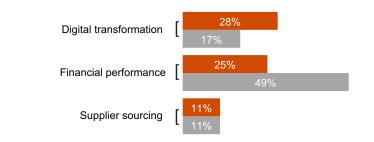
CO<sub>2</sub> emissions tracking is absent from the list of use cases in the digital roadmap for the public sector by 2027. Their investments are concentrated on contract lifecycle management, source-to-contract, and procure-to-pay initiatives.

Services

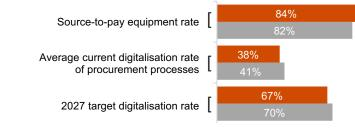
**Public Sector** 

#### Current state of digital procurement

Top strategic priorities of procurement departments



**Digitalisation status** 



Contacts

#### Future state of digital procurement

Key success factors for digital transformation

Clear definition of requirements

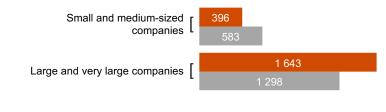
Sponsorship and senior/executive level

Change management after go-live

and functional processes

engagement L

Investments in the digital transformation of procurement by 2027 (yearly – €k)

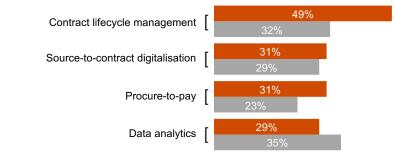


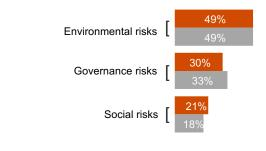
80%

60%

60%

Use case digital roadmap by 2027





Roadmaps Key theme deepdive

### Distribution & Retail Services

#### Enhanced procurement investment in distribution & retail with a clear focus on data analytics.

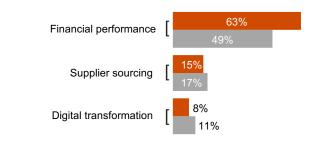
In the distribution & retail sector, companies are allocating investments that exceed the services sector average. Their primary area of focus for these investments is data analytics.

This heightened level of investment in procurement signals a profound recognition within the sector of the transformative potential offered by digital technologies and data-driven strategies. By placing a central emphasis on data analytics, companies are unlocking the power to gain invaluable insights into various aspects of their procurement processes. This includes a deeper understanding of supply chain dynamics, supplier performance, usage of intelligent negotiation tools, and market trends, which, in turn, empowers them to make more informed and strategic procurement decisions.

**Distribution & Retail** 

#### Current state of digital procurement



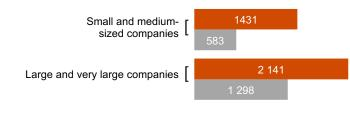




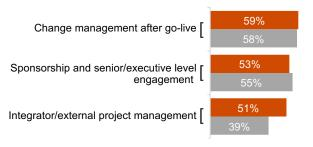
2027 target digitalisation rate

#### Future state of digital procurement

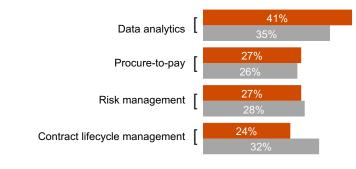
Investments in the digital transformation of procurement by 2027 (yearly  $-\,{\ensuremath{\varepsilon}} k)$ 



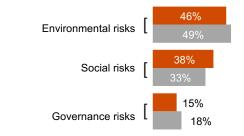
Key success factors for digital transformation



Use case digital roadmap by 2027



Prioritisation of ESG monitoring (as a %)



#### Services



w Roadmaps

Key theme deepdive



### Transport & Logistics Services

Companies in the transport and logistics service sector are anticipating investment below the average over the next three years.

In the transport & logistics sector, overall investments are lower compared to the industry average. Particularly in regard to small and medium-sized companies.

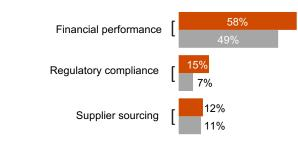
Despite the lower overall investment in the digital transformation of procurement, the focus on data analytics is a remarkable trend. This underscores the sector's recognition of the pivotal role of data-driven solutions in improving decision-making, operational efficiency, and competitiveness. Data analytics serves as a key instrument for maintaining oversight of complex supply chains, monitoring supplier performance, and gaining insights into market trends.

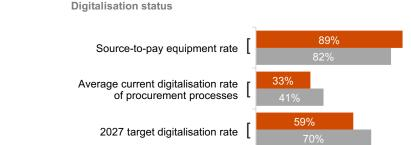
Moreover, the survey findings highlight that the strategic priority of improving financial performance is of high importance in the transport & logistics sector. CO2 emission tracking or CO2 as a whole is not identified as a priority or use case, due to a predominant focus on operational efficiency, cost management, and traditional procurement concerns in this sector, with sustainability measures taking a backseat in current digitalization priorities. In the transport & logitisics service sector the need to optimise costs, ensure efficient financial management, and enhance overall financial performance remains a shared strategic objective.

Transact 9 Logistics

#### Current state of digital procurement

Top strategic priorities of procurement departments

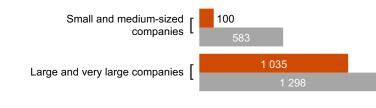




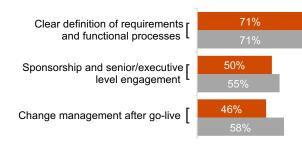
Contacts

#### Future state of digital procurement

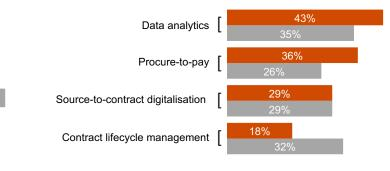
Investments in the digital transformation of procurement by 2027 (yearly  $-\,{\in}\,k)$ 

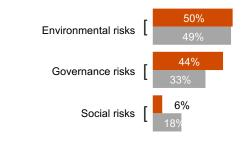


Key success factors for digital transformation



Use case digital roadmap by 2027





Overview Roadmaps

Key theme deepdive



Professional Services

Increased investment, particularly by large and very large professional services companies, with a focus on digital transformation and data analytics.

Large and very large companies in the services sector are demonstrating a commitment to elevating their procurement strategies, with investments exceeding the average for service industries.

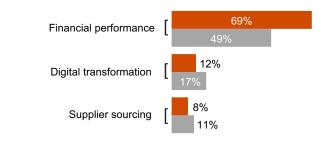
Their primary investments areas include procure-to-pay, sourceto-contract digitisation, and data analytics. These investments align with their strategic priorities of enhancing financial performance, driving digital transformation, and optimising supplier sourcing.

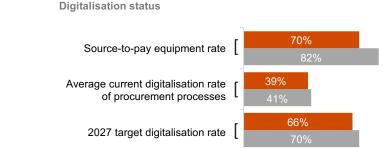
In a world marked by digital disruption and rapid changes, professional services companies recognise the need to evolve their procurement processes.

Data analytics is at the core of this investment, as it equips organisations with valuable insights into supply chain dynamics, supplier performance, and market trends. This data-driven approach empowers companies to make well-informed procurement decisions, enhancing their financial performance and competitive position in the marketplace.



Top strategic priorities of procurement departments





#### Future state of digital procurement

Key success factors for digital transformation

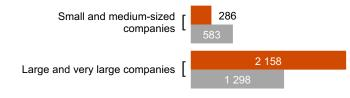
Clear definition of requirements r

Change management after go-live

and functional processes

Vendor selection (software)

Investments in the digital transformation of procurement by 2027 (yearly  $-\,{\ensuremath{\varepsilon}} k)$ 

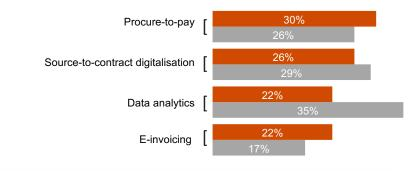


67%

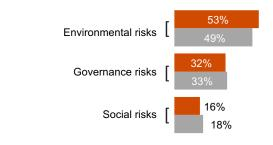
48%

48%

Use case digital roadmap by 2027



Prioritisation of ESG monitoring (as a %)



Services

Professional Services

Overview Roadmaps

Key theme deepdive S

**Digitalisation status** 

Contacts

96%

43%

73%

22%



Entertainment, Communications & Media Services

Small and medium-sized companies invest more than twice the service sector average, while large and very large companies surprisingly invest below this average.

Within the entertainment, communications & media services industry, small and medium-sized companies are investing more than twice the average for the service sector. Notably, investment by large and very large companies is surprisingly below the industry average.

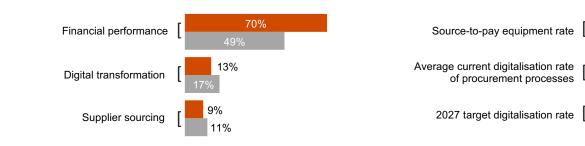
These substantial financial commitments are strategically channeled into key areas, with a predominant focus on data analytics, contract lifecycle management, and risk management. Additionally, investments are allocated to the development of collaborative portals and ecosystems. By creating platforms that facilitate collaboration and synergies, companies seek to build robust networks that can adapt to evolving market dynamics and drive innovation.

Ecosystems provide a holistic framework for integrating diverse digital technologies and solutions. This approach facilitates seamless connectivity between different facets of the industry, such as content creation, distribution, and customer engagement. By participating in ecosystems, companies can optimize their digital procurement processes, leverage shared resources, and stay agile in the rapidly evolving landscape of entertainment, communications, and media services.

Entertainment, Communications & Media







74%

57%

48%

#### Future state of digital procurement

Key success factors for digital transformation

Clear definition of requirements

Sponsorship and senior/executive level

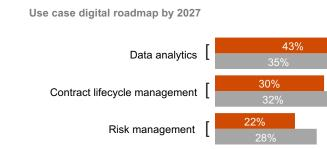
and functional processes

Vendor selection (software)

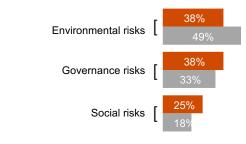
engagement

Investments in the digital transformation of procurement by 2027 (yearly  $-\,{\ensuremath{\varepsilon}} k)$ 





Collaborative portal/ecosystems



# Regional

deepdive

Roadmaps

Key theme deepdive

Contacts

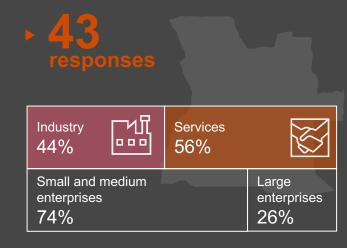
PwC | 40

# Global view of the digital transformation of procurement: all continents are already on board and will keep investing

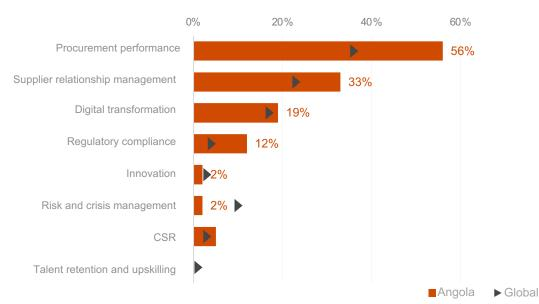
	Africa	Americas	Asia/Oceania	Europe	Middle East
Source-to-pay solution equipment rate	74%	73%	86%	83%	86%
Current process digitalisation rate	37%	38%	39%	41%	33%
2027 target process digitalisation rate	70%	65%	60%	69%	64%
SMEs' yearly investments	€496k	€1,225k	€724k	€601k	€3,500k
arge and very large companies' yearly investments	€1,304k	€2,110k	€1,643k	€1,600k	€750k
SG rate with high maturity	56%	27%	26%	44%	NA
CO <sub>2</sub> emissions tracker usage ate	50%	67%	35%	59%	NA
Strategic priorities	<ol> <li>Financial performance (57%)</li> <li>Digital transformation (14%)</li> <li>Supplier sourcing (13%)</li> </ol>	<ol> <li>Financial performance (29%)</li> <li>Digital transformation (24%)</li> <li>Supplier sourcing (16%)</li> </ol>	<ol> <li>Financial performance (39%)</li> <li>Supplier sourcing (23%)</li> <li>Digital transformation (15%)</li> </ol>	<ol> <li>Financial performance (51%)</li> <li>Digital transformation (12%)</li> <li>Supplier sourcing (12%)</li> </ol>	<ol> <li>Financial performance (43%)</li> <li>Digital transformation (29%)</li> <li>Risk and crisis management (14%)</li> </ol>
	<ul> <li>All continents are strongly focused on enhancing their financial performance and driving digital transformation</li> </ul>	<ul> <li>All continents are strongly focused on enhancing their financial performance and driving digital transformation</li> </ul>	<ul> <li>All continents are strongly focused on enhancing their financial performance and driving digital transformation</li> </ul>	<ul> <li>All continents are strongly focused on enhancing their financial performance and driving digital transformation</li> </ul>	<ul> <li>All continents are strongly focused on enhancing their financial performance and driving digital transformation</li> </ul>
	While it seems that Africa has currently one of the lowest digitalisation rates (37%) among other continents, this is not reflected in their ambitious digitalisation targets for 2027	<ul> <li>Companies in the Americas have planned to invest considerably to support digital transformation</li> <li>Digital transformation will be</li> </ul>	Asia/Oceania is leading along with the Middle East in the procurement transformation race, with the highest source-to-pay equipment rate	<ul> <li>Europe is leading the procurement transformation race, with the highest process digitalisation rate</li> </ul>	<ul> <li>The Middle East seems to have the lowest digitalisation rate, which makes data management a challenge</li> </ul>
		supported by significant investments			The Middle East is concerned about risk and crisis management and places it as its third strategic priorit

# Angola

Procurement performance is the first priority for Procurement departments in Angola, and the digitalization status of Procurement processes still falls short of the global trend.



CPO's strategic priorities (rank 1)



- Procurement performance is highlighted by over half of Angolan CPOs as the main strategic priority, ahead of global average.
- Following the global trend, sourcing and management of suppliers as well as the digital transformation occupy the second and third position, respectively, in the Procurement departments' agenda.
- Although the majority of Angolan companies allege having implemented S2P solutions, current digitalization rates for both the strategic and transactional processes are yet relatively low, comparing to global figures.

#### **Procurement function digitalization**

		Angola	Global
Companies with S2P solutions	Current	71%	82%
Digitalization rate of the strategic processo	Current	36%	36%
Digitalization rate of the strategic processes	Goal 2027	71%	64%
Digitalization rate of the transactional processo	Current	31%	44%
Digitalization rate of the transactional processes	Goal 2027	70%	70%

#### Key success factors for Digital transformation success



Angola

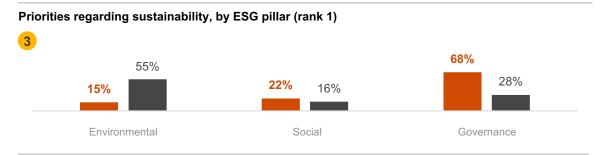
Angolan Procurement departments prioritize data analytics and e-invoicing in their digital transformation agenda. Governance is the main priority in the scope of sustainability.



Annual investment in the digital transformation of the Procurement function (next 3 years)

2	Angola	Global
Small and medium enterprises	€317m	€676m
Large and very large enterprises	€740m	€1,640m

PwC | 42



#### 1 Data Analysis and e-invoicing as top priorities in the medium-term

The innovation areas - ChatGPT, purchasing virtual assistants, marketplace - now stand at a lower level of priority for Angolan CPOs in what concerns the digitalization strategy until 2027. The focus is now on areas directly related to performance optimization.

#### 2 Significant gap between Angolan and the global average investment

Large enterprises reveal a slightly higher intention to invest than small and medium enterprises. Additionally, there is a significant gap when comparing to global projections.

#### 3 Misalignment of priorities in the scope of sustainability comparing to global figures

Contrary to the global trend, Procurement departments in the enquired Angolan companies are not giving priority to environmental issues. Only 15% mentioned this pillar as their first priority in what comes to sustainability topics. The governance pillar is the one that collects the highest number of Angolan CPOs that mention it as a priority on their agenda.

Key theme deepdive

PwC | 43

# Glossary: acronyms and technical terms

This survey contains acronyms and technical terms. Please refer to this glossary for clarification:

Artificial Intelligence.	ERP system	Enterprise resource planning, integrated management software.
Implementing a technology, software or programme to reduce human interference.	ESG	Environmental, social and governance topics are used to assess a company's collective conscience in order to establish social and environmental factors.
Chief Executive Officer	GHG	Greenhouse gases, such as carbon dioxide (CO <sub>2</sub> ) and methane, contribute to global warming by trapping heat in the atmosphere.
	IS	Information systems refer to all the technical, human and organisational resources used to
		collect, store, process and distribute information within an organisation.
monitoring and completion.	Medium-sized companies	Medium-sized companies fall between small and large companies in terms of sales, workforce and assets.
Carbon dioxide (CO <sup>2</sup> ) is a gas with a molecular structure composed of two oxygen atoms and one carbon atom.	P2P	Procure-to-pay. Also referred to as "transactional processes" for the purposes of the survey.
Coronavirus disease, an infectious disease caused by the SARS-CoV-2 virus.		
	PoC	Proof of concept, a demonstration to verify that certain concepts or tools have the potential to be applied in real-life situations and on a large scale. In a nutshell, a PoC represents the evidence
Chief Procurement Officer.		demonstrating that a project or product is feasible and worthy enough to justify the expense required to support and develop it.
Corporate social responsibility.	ROI	Return on investment.
The science of analysing raw data to make conclusions about that information.	S2C	Source-to-contract. Also referred to as "strategic processes" for the purposes of the survey.
	S2P	Source-to-pay.
Converting business processes to use digital technologies, instead of analogue or offline systems such as paper or whiteboards.	S2P solutions	Complete or semi-complete suite of procurement tools covering all source-to-pay processes.
	SRM	Supplier relationship management refers to the strategic management of supplier relations,
	Implementing a technology, software or programme to reduce human interference.         Chief Executive Officer.         Contract lifecycle management is a comprehensive management process that encompasses all stages of a contract, from its initial creation and negotiation through to its execution, monitoring and completion.         Carbon dioxide (CO2) is a gas with a molecular structure composed of two oxygen atoms and one carbon atom.         Coronavirus disease, an infectious disease caused by the SARS-CoV-2 virus.         Chief Procurement Officer.         Corporate social responsibility.         The science of analysing raw data to make conclusions about that information.         Converting business processes to use digital technologies, instead of analogue or offline	Implementing a technology, software or programme to reduce human interference.ESGImplementing a technology, software or programme to reduce human interference.GHGChief Executive Officer.ISContract lifecycle management is a comprehensive management process that encompasses all stages of a contract, from its initial creation and negotiation through to its execution, monitoring and completion.ISCarbon dioxide (CO2) is a gas with a molecular structure composed of two oxygen atoms and one carbon atom.P2PCoronavirus disease, an infectious disease caused by the SARS-CoV-2 virus.PoCChief Procurement Officer.PoCCorporate social responsibility.ROIThe science of analysing raw data to make conclusions about that information.S2PConverting business processes to use digital technologies, instead of analogue or offlineS2P solutions



Overview Roadmaps

Key theme deepdive

**Oliver Sargent** 

Abhisek Ghosh

Takeshi Noda

Australia

Rick Sun

oliver.sargent@pwc.com

rick.m.sun@cn.pwc.com

abhisek.ghosh@pwc.com

takeshi.noda@pwc.com

### Contact us Global PwC Strategic Supply Management Network

### Europe

Nicole Hackl nicole.hackl@pwc.com Austria

Peter Feyen peter.feyen@pwc.com Belgium

Jiří Jakoubek jiri.jakoubek@pwc.com Czech Republic

Jesper Hyche Lyngholm jesper.hyche@pwc.com Denmark

Tarmo Kekki tarmo.kekki@pwc.com Finland

Sébastien Degueldre Sebastien.degueldre@pwc.com

Philippe Gaurois Philippe.gaurois@pwc.com France

Jan Herrmann jan.hermann@pwc.com Germany

kl Robert Weissbarth I@pwc.com robert.weissbarth@pwc.com Germany

> Athanasios S. Spanos athanasios.s.spanos@pwc.com

> > Mark McKeever mark.mckeever@pwc.com treland

Ivan Lavatelli ivan.lavatelli@pwc.com

Diana kurpniece diana.kurpniece@pwc.com Latvia

Frederic Chapelle <u>frederic.chapelle@pwc.com</u> Luxembourg

> Sander Gerritse <u>sander.gerritse@pwc.com</u> Netherlands

Cato Kaasa <u>cato.kaasa@pwc.com</u> Norway Carlos Roxo Jeronimo carlos.roxo.jeronimo@pwc.com Portugal

Manuel Diaz Delgado manuel.diaz.delgado@es.pwc.com Spain

Patric Olsson patric.olsson@pwc.com

Mark Rajal marc.rajal@pwc.ch

Ismail Karakis ismail.karakis@pwc.com Turkey

Daniel Cameron daniel.cameron@pwc.com United Kingdom

wc.com

Assia Benhida <u>assia.benhida</u>@

> Ferreira Retief ferreira.retief@pwc.com East Africa

Mutasem AlNazer mutasem.alnazer@pwc.com Middle East

Asia/Oceania

David Hodge <u>david.jc.hodge@pwc.com</u> Singapore

Marc Philipp <u>marc.philipp@pwc.com</u> South-East Asia

Jong moon baek jong-moon.baek@pwc.com South Korea

Pirata Phakdeesattayaphong pirata.phakdeesattayaphong@pwc.com Thailand

Redha Shukor redha.shukor@pwc.com Melovoja

### Africa & Middle East

Assia Benhida Emovwe assia.benhida@pwc.com emovwe Algeria/Morocco/Tunisia Nigeria

Emovwerha Nwaefuna emovwerha.nwaefuna@pwc.com Nigeria

Ferreira Retief ferreira.retief@pwc.com South Africa Americas

Contacts

Damian Vazquez damian.vazquez@pwc.com Argentina

Jean Melle jean.melle@pwc.com Brazil

Jamie Siu jamie.y.siu@pwc.com Canada

Gustavo Arijon gustavo.arijon@pwc.com Chile

Oscar Prada oscar.prada@pwc.com Colombia

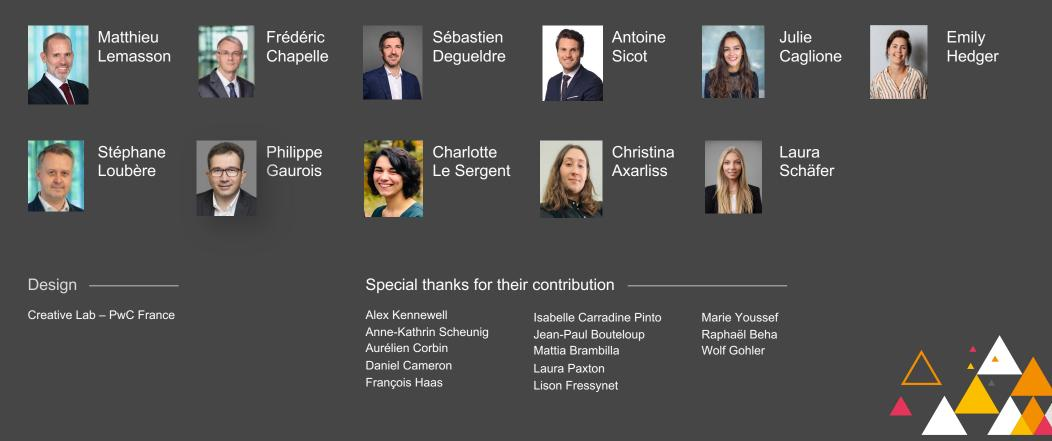
Jose Luis de los Santos joseluis.delossantos@pwc.com Mexico

David Rosselli david.rosselli@pwc.com United States



# Thank you

# Authors





This content is for general information purposes only, and should not be used as a substitute for consultation with professional advisors. In no event shall PricewaterhouseCoopers Advisory or any member firm of the PwC network be liable for any consequences of a decision made on the basis of any information contained herein. © 2024 PricewaterhouseCoopers France et Maghreb. All rights reserved. Design: PwC France Creative Lab.

pwc

© 2024 PwC. All rights reserved. PwC refers to the PwC Portugal member firm or one of its subsidiaries or affiliates, and may sometimes refer to the PwC network. Each member firm is a separate legal entity. Please see www.pwc.com/structure for further details.